

About this Course

Torts Eric E. Johnson ericejohnson.com



Slides

- I don't always use slides, but when I do ...
- My practice is to read every word on every slide.
- And I will post all slides with text content to the class website after the class in which they are used.
- Therefore, I <u>strongly urge</u> you not to try to read the slides in class. Just listen. Then, look at the slides later to review things.

Class Website


- The home for information about the course is the course website.
 - It is in the open and not password-protected.http://www.ericejohnson.com/courses/torts_22/
- It has the chart of assignments and will have the syllabus. It's where I'll post slideshows, handouts, info about the exam, links to supplemental reading, etc.
- I have no plans to use Canvas. If that changes, I'll let you know by e-mail or by instruction on the chart of assignments.

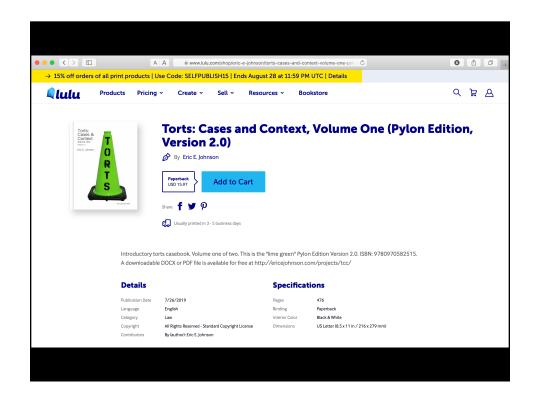
Old slides and other stuff on the web

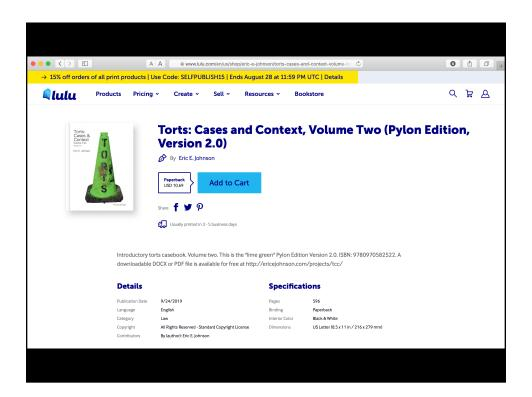
- · The following information is not secret ...
- This is my 14th year teaching Torts!
- I adjust things every year, but most of the slides, handouts, exercises, etc. that I'll be using is stuff I've used in years past.
- Those prior-year materials are findable, because I keep all my old course pages up on the web as an archive.
- So if you really want, for instance, to see slides before I post them –
 or if you want to see what could be ahead, you can look through
 my old course webpages.
- That's why I leave that stuff up so that everyone has access to it if they want it.
- But I try really hard to be transparent and clear and straightforward and organized with information you need for <u>this semester</u>, putting that on <u>this semester's webpage</u>. So I don't recommend digging around through the archives. But you can if you want; it's not doing anything sneaky.

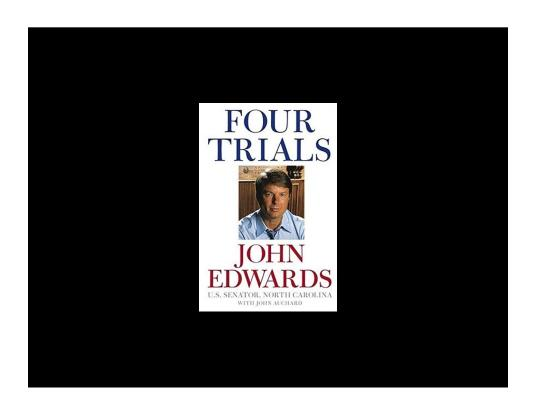
Books

- Torts: Cases & Context, Volume One (Pylon Edition 2.0)
- Torts: Cases & Context, Volume Two (Pylon Edition 2.0)
- Four Trials, John Edwards









Syllabus

- Read the syllabus!
- It will be posted on the class website.
- It is my guide to what I've committed to, how I grade, and how I handle any problems.
- You will be assumed to be on notice for everything in it.
- It is your guide to how to do well in class.
- It is long, but reading it is worth it.

Some key classroom rules

- No eating.
- No distracting content on screens (incl. video and animated gifs).
- No electronic communications with others in class.
- No audio or video recording.
- Read the syllabus for all classroom rules.

Grading

- Read the syllabus, it will talk about grading in detail! What follows are highlights.
- Regular letter grades will be given for this course (A+, A, A-, B+, etc.).
- · Based mostly on a final exam
 - (The format may depend on covid contingencies.)
- Also can affect your course grade:
 - things set out in the syllabus, including:
 - attendance
 - class participation (incl. classroom conduct) ← maybe
 - · academic misconduct

Grading

- The exam grade is your course grade, unless it is adjusted up or down.
- Deficient attendance and academic misconduct can lower the course grade (or lead to administrative withdrawal or an F)
- <u>Possibly</u> I'll do discretionary adjustments for class participation as follows:
 - Can go one step up (e.g., B+ to A-) for class participation. In unusual situations, two steps up. (Historically, I've done onestep-up adjustments in all or most classes, usually with many students.)
 - Could possibly be adjusted downward the same way—one or two steps. (Historically, this has been rare.)
 - But how exactly I'm going to handle class participation this semester is up in the air. I am currently trying to figure that out.

Class participation ...

 If you have thoughts about class participation, including its use in grading, anxieties about speaking in class, being recorded, etc., I invite you to email me – especially this afternoon or evening, as I'm trying to finalize the syllabus.

Attendance Policy

- Read the whole thing in the syllabus!
- Especially if you are going to have some absences!
- What follows are only highlights ...

Attendance Policy

- Arriving late is half an absence.
- 12 absences is a step-down in grade.
- 13 absences is another step-down.
- 14 absences is another step-down.
- 15 absences is an F for the course or administrative withdrawal.
- If you hit 15 absences, you must immediately give me written notice according to the syllabus.

Attendance Policy

- Never ask me how many absences you've accumulated. You need to keep track yourself.
- If you take at least some notes in class, and you date your notes, you'll always know.
- Look. I don't add up attendance on a day-by-day basis. The only time
 I do it is after the semester when I'm doing grades. Then I make sure
 no one has gone over the incredibly generous number of absences I
 allow before doing grading deductions.
- Bottom line, it's just not reasonable to ask me to calculate how many absences you have during the semester. So I won't do it. Sorry if that sounds harsh.
- I really <u>want</u> to spend time outside of class on my students! Discussing students' questions, talking about legal careers, looking over your résumé, chit chatting about your hometown ...
- But calculating your interim attendance record? That's just not quality time.

Attendance Policy

- If you claim special extenuating circumstances and/or excuse for religious observance, you must file an End-of-Semester Attendance Mitigation Statement. The syllabus explains.
- It must be filed not earlier than the last day of class, nor later than the day after the last scheduled day of final exams for OU Law.
- Take a moment now to calendar this.

Masks

- I might or might not wear a mask on any given day.
- You should feel totally welcome to wear a mask if you want and to wear a mask one day but not the next.
- Based on my travels and people-watching over the past few months, it seems to me it might be a reasonable idea for people to wear a mask if they're coughing even if they know its allergies or a cold and not covid. A mask on a cougher might give bystanders a bit of peace of mind. Help the classroom dynamics a bit. But I'm not a public health expert or social psychologist, so I'll just float that idea out there and leave it at that.
- Also, I might put on a mask after class when students come up to me to ask questions and there's less distance.
- And I might ask people in my office to wear a mask. We'll see.
- Tomorrow we'll firm up the seating chart. So tomorrow you need to sit in the seats you want to keep. If we want to have a maskedexpectation side of the class, let's talk about that ...

Law school pep talk

Law school pep talk (1/3)

- The beginning of law school is stressful for <u>everyone</u>, and it's difficult for <u>everyone</u>, because it's a whole new way of thinking, analyzing, reading, etc.
- It totally gets better!
- At some point you will "get it"—and then approaching new material will be much, much easier! But give it time.
- I will do my best to explain things and not "hide the ball."
- But if you are focused laser-like on learning "the answer" and getting someone to tell you what "the law" is so you can memorize it, your aim is off.

Law school pep talk (2/3)

- The fact is, learning "the law" is only part of what you are expected to learn here. Much more important is learning how to ask questions, how to construct arguments, how to analyze other people's arguments, how to read, how to predict what a court or jury will do when confronted with something new, how to counsel a client when the law and the facts are uncertain, and so on.
- You have to give that time, and you have to be open to learning where things are, as someone else put it, "foggy, fluid, conflicted, and confused."

Law school pep talk (3/3)

- Look around. These people are not your competition.
 They are your future support and referral network.
- You will never have another opportunity to make so many friendships with so many people who might be in a position to help you in the future.
- So be kind, be generous, don't be a %\$#€!£.

Some suggestions ...

- Think about coming by office hours just once during the semester. You don't need to have a question about the material! You can just drop by to say hi, chit chat for a bit.
- One thing I like doing is looking at students' résumés. I don't know that my opinions are better than other people's, but I'm happy to be another set of eyes. Besides, it's a great way to get to know people.
- If you want me to look at your résumé, come by with two printed-out copies, one of which I can make marks on.



Slides with uncorrected typos, as shown in class ...

Attendance Policy

- Arriving late is half an absence.
- 12 absences is a step-down in grade.
- 13 absences is another step-down.
- 14 absences is another step-down.
- 15 absences is an F for the course or administrative withdrawal.
- If you hit 15 absences, you must immediately give me written notice according. See the syllabus.

Law school pep talk (1/3)

- The beginning of law school is stressful for <u>everyone</u>, and it's difficult for <u>everyone</u>, because it's a whole new way of thinking, analyzing, reading, etc.
- It totally gets better!
- At some point you will "get it"—and then approaching new material will be much, much easier! But give it time.
- I will do my best to explain things and not "hide the ball."
- But if you are focused laser-like on learning "the answer" and getting someone to tell you what "the law" is you you can memorize it, your aim is off.